
University of Wisconsin-Parkside Building the 21st Century



Presentation to Leadership Assembly April 25, 2016

- Celebrating 2015-16 and End of Term Events
- 2015-17 Biennial Budget
 - Fiscal Year 2016
 - Fiscal Year 2017
 - Higher Learning Commission Financial Report
- Preparing for 2017-19 Biennial Budget
 - Conversations with Legislators
 - Capital Budget Request
 - Review of Process and Timeline
- Higher Learning Commission Assurance Report Update
- Summer 2016 Projects and Initiatives



UW-Parkside's Momentum



Highest Retention Rate in 25 Years



Increase in Acceptances Fall '15



Average ACT Score '05-'06 to '15-'16 19.99 to 20.81



'13-'14 – More than 130 Student-Athletes Earn Great Lakes Valley Conference All-Academic Honors



37.6% of Fall '15 Class Graduated in 3-½ Years or Less*

*(17.6% of new freshman; 63.1 of transfer students)



Increase in Business Partnerships, Campus Visits, Internships, Projects



Business Growth in SE Wisconsin



Increase in Private & Corporate Gifts

FY 2015

- Biennial Reduction (FY 14-15) \$1.3 million
- Received one-time funding from System (FY 14-15) of \$1.2 million
- In January 2015 we began to hear discussion of a major budget reduction
- Fixed the existing \$2 million structural deficit



FY 2016

- The budget reduction for Parkside was initially \$3.5 million
- The budget reduction for Parkside ended up being \$1.9 million
- Received one-time System support of \$2.2 million
- Received \$119,000 in base funding for faculty salary adjustments
- Allocation of one-time funding to campus
- New structural deficit \$1.6



FY 2017

- Budget considerations
 - Enrollment growth
 - Use of one-time funding
- With enrollment growth
 - Fix the current structural deficit of \$1.6 million
 - Use a portion for salary adjustments
- Continue advocacy with System
 - Base assistance
 - Additional one-time funding
- Continue advocacy with Board of Regents, legislators and community



HLC Financial Review

- Financial Review required because of consecutive years of the Composite Financial Index (CFI) being "in the zone"
 - Above the zone 1.1 to 10.0
 - In the zone 0 to 1.0
 - Below the zone -1.0 to -.01
- Our CFI
 - FY 2012 .41
 - FY 2013 .22
 - FY 2014 .10
 - FY 2015 .76



HLC Financial Review

- Submitted our response on December 11, 2015
- Received favorable acceptance of report on February 1, 2016
- Key causes of the low CFI
 - Largest impact decline in capital appropriations from the State
 - Four year tuition freeze
 - State Appropriation reductions of \$7.4 million
- HLC will continue to monitor and expect annual reporting from us until we are above the zone



17-19 Biennial Capital Planning

- Parkside began capital budget process in the fall with submission December 2015
 - Key requests Wyllie Hall and Active Learning Classroom
- Presentation to System April 19, 2016
- System review on-going present to System President May 10
- Board approval August 2016
- Division of Facilities Development (DFD) review fall 2016
- DFD recommendation March 2017
- State Building Commission and Legislature briefings and deliberation
- Governor signs Capital Budget June/July 2017



Projects

- Chemistry Lab Renovation (Integrated Science and Applied Learning Lab) Greenquist 362/264-\$1.3 million, Construction late June-December 2016
- Mainstage Theatre Lighting Dimming Control and Rigging- \$1.3 million. Construction May-August 2016
- SAC Pool Repair-\$438,000. Construction July-December 2016
- Honeywell Energy Performance Contract- \$2.9 Million. LED lighting, building envelope, plumbing and HVAC in Molinaro, Tallent, SAC, Student Health and Counseling, Facilities Management-Construction August 2015-August 2016.
- SAC Gym Roof Replacement- Projected \$220,000. Approved Study to predesign report-Construction TBD
- Sanitary Sewer Repair Project-\$500,000. Approved to design report, waiting on funding
- SAC Bleacher Railing and ADA modifications-project submitted for approval



Projects

- Wyllie Hall One-Stop Technology Shop
- Molinaro D125 Venture Parkside conference room
- ELS preparation in Tallent Hall August start
- Various room projects
- Refinishing the gym floor
- Ash tree removal
- Locks safety feature to safeguard classrooms





HLC Open Pathway Ten-Year Cycle

Cycle Year	Institutional Activities			Peer Review		HLC Decision Making ¹
Year 1	Institution may co					-
Year 2	documents to Evi	dence File				
Year 3						
Year 4	Submit Assurance Filing (Assurance Argument and Evidence File)			Conduct Assurance Review (no visit) ²		Acceptance of Assurance Review ³
Year 5	Institution may	Period to submit		Review		
Year 6	contribute documents to	Quality Initiative		Quality Initiative		
Year 7	Evidence File	Proposal	Period to submit	Proposal	Review	
Year 8			Quality Initiative Report		Quality Initiative	
Year 9					Report	
Year 10	Submit Comprehensive Evaluation Materials ⁴			Conduct Comprehensive Evaluation (with visit)		Action on Comprehensive Evaluation and Reaffirmation of Accreditation



HLC Criteria for Accreditation

- Mission
- Integrity: Ethical and Responsible Conduct
- Teaching and Learning: Quality, Resources and Support
- Teaching and Learning: Evaluation and Improvement
- Resources, Planning and Institutional Effectiveness

New Student Services

- Reports to Damian Evans, Assistant Dean of Students
- Orientation
 - Freshmen (ROAR)
 - Transfer Students (Transfer Transitions)
 - Families / Guests
- Placement Testing
 - English
 - Math
 - Foreign Language
- Search process underway for a New Student Services Manager
 - 42 applications as of 4/23/2016



Orientation Dates

- ROAR Freshman Orientation
 - Tuesday, June 14th
 - Friday, June 17th
 - Friday, June 24th
 - Tuesday, July 19th
 - Friday, July 22nd
 - Friday, August 12th
 - Friday, August 26th

Full day sessions

- Transfer Transitions
 - Wednesday, April 13th
 - Wednesday, May 25th
 - Wednesday, June 8th
 - Wednesday, June 22nd *
 - Wednesday, July 13th
 - Wednesday, July 27th *
 - Wednesday, August 10th
 - Wednesday, August 17th *
 - Wednesday, August 24th

* Evening Sessions
½ day sessions





ROAR (Freshmen) Registration

 Based on weekly counts, we are trending significantly ahead of previous years in both **freshmen** and transfer orientation registrations.

Registered for								
ROAR	2013		2014		2015		2016	
	As of	#						
Week 1	2/3	0	2/2	0	2/1	0	2/7	0
Week 2	2/10	0	2/9	3	2/8	0	2/14	0
Week 3	2/17	0	2/16	20	2/15	0	2/21	0
Week 4	2/24	0	2/23	13	2/22	21	2/28	71
Week 5	3/3	27	3/2	11	3/1	18	3/6	41
Week 6	3/10	47	3/9	13	3/8	24	3/13	32
Week 7	3/17	46	3/16	11	3/15	16	3/20	27
Week 8	3/24	38	3/23	11	3/22	24	3/27	27
Week 9	3/31	17	3/30	7	3/29	17	4/3	26
Week 10	4/7	31	4/6	8	4/5	14	4/10	27
Week 11	4/14	33	4/13	31	4/12	26	4/17	36
Week 12	4/21	38	4/20	26	4/19	16	4/24	15
Running Totals		277		154		176		302



Transfer Transitions Registration

Based on weekly counts, we are trending significantly ahead of previous years in both freshmen and transfer orientation registrations.

Registered for								
TT	20	13	20	14	20	15	20	16
	As of	#	As of	#	As of	#	As of	#
Week 1	2/3	0	2/2	0	2/1	0	2/7	0
Week 2	2/10	0	2/9	0	2/8	0	2/14	0
Week 3	2/17	0	2/16	0	2/15	0	2/21	0
Week 4	2/24	0	2/23	4	2/22	2	2/28	19
Week 5	3/3	1	3/2	6	3/1	10	3/6	13
Week 6	3/10	14	3/9	8	3/8	8	3/13	8
Week 7	3/17	7	3/16	2	3/15	9	3/20	9
Week 8	3/24	3	3/23	1	3/22	7	3/27	11
Week 9	3/31	29	3/30	5	3/29	10	4/3	11
Week 10	4/7	25	4/6	3	4/5	5	4/10	15
Week 11	4/14	10	4/13	3	4/12	12	4/17	15
Week 12	4/21	17	4/20	3	4/19	19	4/24	14
Running Totals		106		35		82		115



Incoming Class Profiles

Freshmen

Freshmen Class Profile					
	n= 1059				
	Admitted				
%URM	40.42				
% Female	57.79				
% Non-Res	17.75				
% Kenosha	24.83				
% Racine	17.75				
≥ 25	0.00				
Ave. ACT	21.09				
Ave GPA	3.11				

Transfers

Transfer Class Profile					
	n= 203	n= 26			
	Admitted	Enrolled			
%URM	31.53	30.77			
% Female	60.10	65.38			
% Non-Res	32.51	26.92			
% Kenosha	18.72	19.23			
% Racine	17.73	23.08			
% ≥ 25	19.21	34.62			

As of April 19, 2016

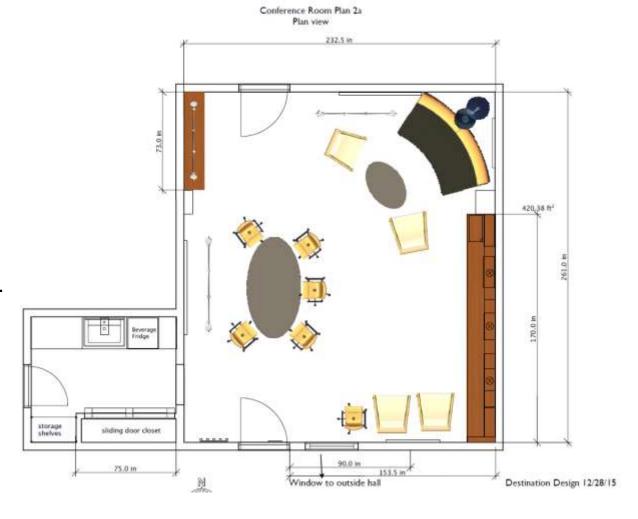


Named Spaces:

Working Title – "Haubrich Conference Room"

Create a space for use by the 3 primary groups (but not limited to)


- Small Business Development Center (SBDC)
- Solutions for Economic Growth (SEG Center)
- App Factory
 - Design for flexibility to meet each group's purpose.
 - Create a professional atmosphere that is comfortable for all levels of experience and expertise.
 - Establish an atmosphere of collaboration, community, and excitement.
 - Provide a showcase for student, faculty and business partner successes.






















Be.

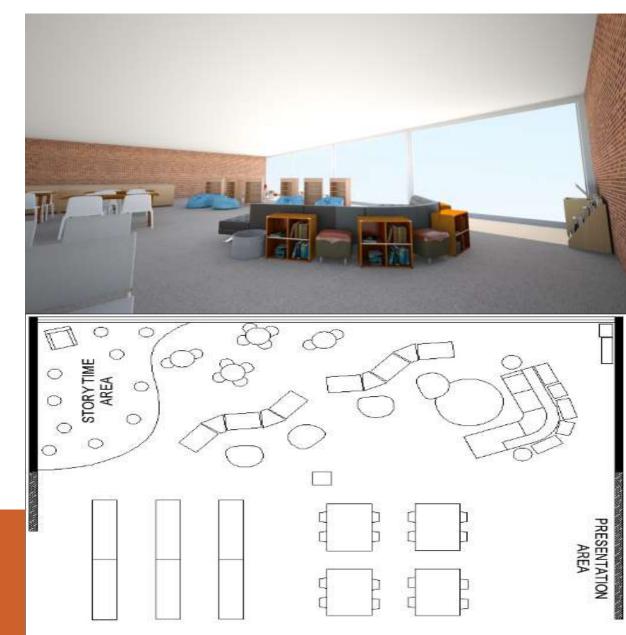




Named Spaces: Guttormsen Family Literacy Lab

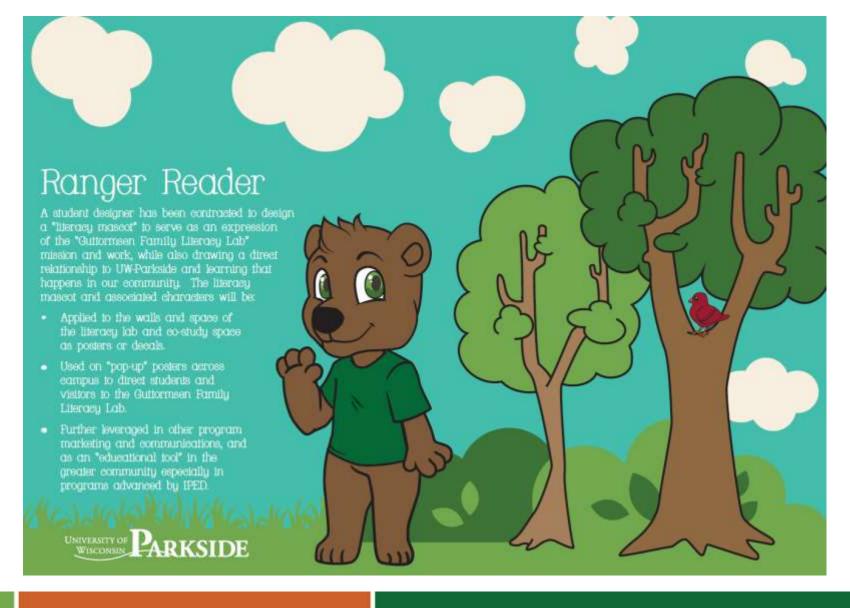
The Literacy Lab will offer setting and resources to achieve important educational and community goals, including:

- Advanced instructional space for innovative and applied learning for students/teacher candidates from UW-Parkside's Institute of Professional Educator Development (IPED), including elementary education majors.
- · Provide adult students a unique opportunity to manage and excel in their dual role as both student and parent by providing access to child-friendly study spaces.
- Create an educational and community convening space for our K-12 partners and the greater community to explore opportunities in ēarly learning and literacy.



UW-Parkside Student Designer and Advancement Intern:

Shayla Daniel



Be.

Real.

Amazing.



Engagement

Friday, April 22

<u>Celebrazione Italiana</u>: To celebrate the strong Italian-American heritage that has anchored our community, as well as raise funds for the UW-Parkside Italian Exchange program.

- Dr. Carmel Ruffolo Excellence in Leadership
- Mr. Carmelo Tenuta Lifetime Achievement

Saturday, April 23

Gift of Music Reception & Concert: to celebrate the donors of the "Gift of Music" chair campaign

Friday, May 13

<u>Annual Traditions of Excellence</u>: To honor alumni in the areas of service and achievement in each of our four colleges











